Texas Border Security May 2018

Strategic Intent

The Texas Department of Public Safety (DPS) will work with its local and state partners to provide direct assistance to U.S. Customs and Border Protection to deter, detect and interdict smuggling along the Texas/Mexico border through the deployment of an integrated network of detection and communication technologies and an increase in ground, air and marine interdiction assets.

DPS will work with its local and federal partners and the Border Prosecution Unit to degrade the smuggling infrastructure used by the cartel plaza bosses to smuggle drugs and people into Texas.

The Texas Rangers will work with the Border Prosecution Unit and our federal partners to deter smuggling related corruption along the border by increasing the number of public corruption investigations, arrests and prosecutions.

DPS will work with its local and federal partners to target transnational criminal activity including drug trafficking, labor trafficking, sex trafficking and money laundering in key Texas transshipment and trafficking centers and other impacted areas throughout the state.

(I) DPS Deterrence and Detection Assets Deployed

DPS enhances the level of detection coverage directly on the border through the deployment of motion detection cameras, day and night tactical boat patrols, helicopter patrols, and fixed wing aircraft patrols with FLIR and integrated communications technology.

A. DPS Maritime Assets

The State of Texas has deployed DPS and TPWD boats on the Rio Grande River to deter and detect smuggling activity.

DPS Boats Assigned to the Border:

Tactical Boats	Deployed	Pending	Totals
Shallow Water	6		6
Extreme Shallow Jet	7		7
Total	13		13

B. Detection Cameras

The State of Texas has implemented a camera detection program leveraging low-cost, high-capability motion-detection and low-light camera technology. Through this program, detections are immediately relayed to U.S. Border Patrol and DPS Command Posts, and directly to interdiction assets on the ground and DPS surveillance aircraft. The Texas Rangers and the U.S. Border Patrol work closely together to dramatically expand the ability to detect smuggling events in real time through this program.

i. DPS Installation Team

U.S. Border Patrol Technical Agents have installed and provided maintenance service for the vast majority of these cameras to date. Most recently, the DPS Special Operations Group has provided installation support to U.S. Border Patrol. To further increase capacity, DPS has established an installation team using Texas State Guard personnel.

ii. Detection Cameras Deployed

5,000 detection cameras are currently deployed throughout the border region.

C. Aviation Assets

The State of Texas has deployed DPS and Texas Military Forces aircraft to detect smuggling attempts along the Texas-Mexico border and to assist in interdicting those attempts. The fixed-wing aircraft receive direct alerts from U.S. Border Patrol ground sensors and DPS motion-detection camera activations, and the helicopters receive the DPS motion-detection camera alerts. All DPS aircraft can communicate directly with U.S. Border Patrol Agents and Troopers on the ground.

DPS Aircraft with Advanced Detection and Communications	Deployed	Pending	Totals
Helicopters	8		8
Mid-Altitude Fixed Wing	1		1
High-Altitude Fixed Wing	2		2
Total	11		11

(II) Interdiction

Once detected, it is important the smugglers either be interdicted or denied entry, which requires a well-coordinated and timely law enforcement response that can only be achieved with a sufficient number of personnel staffed around the clock.

A. Troopers

Trooper Positions Currently Permanently Assigned:	945
New Permanent Trooper Positions Hired and Deployed:	356
Pilots and Tactical Flight Officers Positions Permanently Assigned:	32

Total Personnel Strength*: 977

B. Tactical Operations

DPS Special Operations Group and U.S. Border Patrol Special Operations conduct joint tactical operations in remote and high-threat areas. The Texas Rangers oversee DPS tactical operations, which include Ranger Recon teams, the DPS Special Weapons and Tactics (SWAT) team, and six Regional Special Response Teams (SRT).

C. Intelligence and Information Sharing

The Joint Operations Intelligence Centers (JOIC) centralize all of the border incident data across 54 counties and 171 law enforcements agencies to provide a shared view of the threat picture and trending patterns.

Joint Operations Intelligence Centers:	6
Texas Rangers: DPS Border Liaison Officers: State Guard Personnel: HQ Intelligence Analysts Permanently Assigned: Border Region Intelligence Analysts Permanently Assigned:	2 5 13 5 19
Total Personnel Strength*:	42

^{*}Texas Rangers are not included in Total Personnel Strength in this section. Texas Rangers from this section are included in the Texas Rangers Positions Permanently Assigned found in Section IV.

^{*}New Permanent Trooper Positions are included in Trooper Positions Currently Permanently Assigned

D. Communications

Communications Operators Positions Permanently Assigned: 60 Radio Technicians Positions Permanently Assigned 6

Total Personnel Strength: 66

(III) Targeting the Smuggling Infrastructure

The arrests of members and associates of smuggling groups and criminal networks operating in the border region, such as cartel operatives, statewide and regional gangs, transnational criminal gangs, wanted and convicted felons, and criminal aliens, degrades the smuggling infrastructure and increases community safety.

Special Agents Positions Permanently Assigned: 151

(IV) Targeting Border Corruption

The Mexican cartels seek to corrupt individuals and institutions on both sides of the border to support their smuggling operations. Successful investigations degrade the cartels' smuggling ability and serves as an important deterrent to those who would betray public trust and the rule of law.

Texas Rangers Positions Permanently Assigned*: 51

^{*}Texas Rangers also assist local law enforcement agencies in the investigation of major crimes such as homicides, kidnappings, robberies and sexual assaults.

^{*}Does not include the number of DPS Special Operations Group Personnel assigned to border tactical missions.

DPS Operational Activities

Criminal Arrests in the DPS Border Region

		2016	2017	CYTD2018	Operation total (06/14-04/18)
Texas Highway Patrol	Total Criminal Arrests	15,262	20,745	8,602	62,089
DPS Special Agents	Total Criminal Arrests	1,863	1,535	575	7,150
Texas Rangers	Total Criminal Arrests	523	382	153	1,868
DPS Total	Total Criminal Arrests	17,648	22,662	9,330	71,107

Numbers are subject to change as reports are processed.

Public Corruption Arrests in the DPS Border Region

	2016	2017	CYTD2018	Operation total (06/14-04/18)
Texas Rangers	39	33	8	169

Numbers are subject to change as reports are processed.

DPS Aviation Operations in the DPS Border Region

2016	3,950
2017	3,134
CYTD2018	571
Operation Total (06/14-04/18)	16,380

Numbers are subject to change as reports are processed.

DPS Special Operations Group Tactical Missions in the DPS Border Region

2016	2,562
2017	2,555
CYTD2018	376
Operation Total (06/14-04/18)	7,818

Numbers are subject to change as reports are processed.

^{*}Illegal Alien detections and referrals to U.S. Border Patrol are not included in the arrest statistics above.

DPS Apprehension Support to U.S. Border Patrol in the DPS Border Region

	2016	2017	CYTD2018	Operation total (06/14-04/18)
Illegal Alien Detections and In				
Cameras	109,247	72,459	41,628	312,822
Aviation	3,257	1,084	282	12,653
Tactical Marine Unit	601	305	17	1,400
Illegal Alien Detentions and Ro				
Tactical Marine Unit	1,466	402	142	3,877
Texas Highway Patrol*	1,578	747	203	2,528
Total Apprehension Support to U.S. Border Patrol	116,149	74,997	42,272	333,280

Numbers are subject to change as reports are processed.

Drugs Seized by DPS in the DPS Border Region*

•	DPS Only (lbs)
2016	48,334.27
2017	59,782.90
CYTD2018	6,433.09
Operation Total (06/14-04/18)	265,345.24

Numbers are subject to change as reports are processed.

Drugs Seized by Type by DPS in the DPS Border Region* (06/14 – 04/18)

	Marijuana	Cocaine	Methamphetamine	Heroin
Weight (lbs)	254,302.88	6,236.32	4,354.18	451.87

Numbers are subject to change as reports are processed.

Currency Seized by DPS in the DPS Border Region*

	DPS Only
2016	\$13,910,212
2017	\$10,605,311
CYTD2018	\$4,958,694
Operation Total (06/14-04/18)	\$49,698,941

Numbers are subject to change as reports are processed.

^{*}DPS did not capture Texas Highway Patrol Illegal Alien Detections and Referrals prior to December 1, 2015 and is now being captured state-wide. Recent reporting may be lower than the actual amount due to a transition in the method of capturing the data.

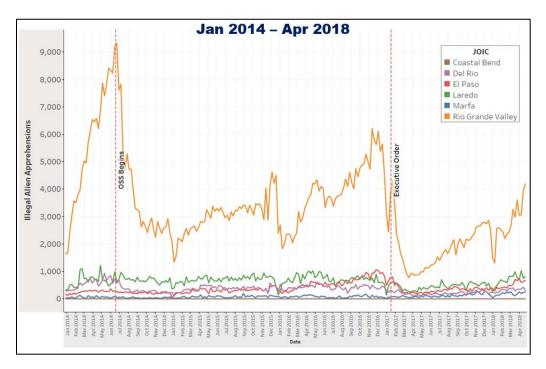
^{*}These totals do not include seizures where DPS provided direct support to another agency.

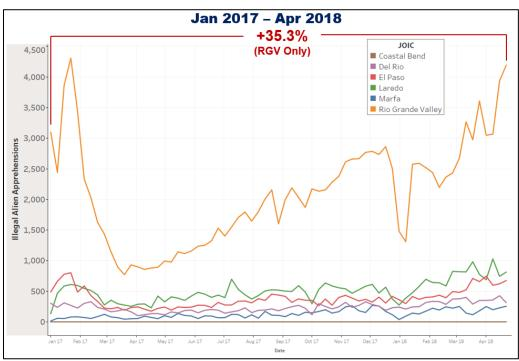
^{*}These totals do not include seizures where DPS provided direct support to another agency.

^{*}These totals do not include seizures where DPS provided direct support to another agency.

Smuggling Trends

The Texas Legislature provides funding to centralize the collection and sharing of border incident data across all jurisdictions in the border region, which comprises local, state, and federal agencies across 54 counties and more than 171 separate law enforcement agencies in the border region.





U.S. Border Patrol IA Apprehensions in Texas-Based Border Patrol Sectors

FYTD 2018* (10/17-04/18)	128,673	
FY 2017**	207,693	
FY 2016**	278,470	
FY 2015**	221,684	
FY 2014**	341,132	

^{*}Unofficial U.S. Border Patrol statistics. **CBP reconciled apprehensions. U.S. Border Patrol El Paso Sector includes parts of TX and the state of NM.

U.S. Border Patrol Family Unit Apprehensions in Texas-Based Border Patrol Sectors

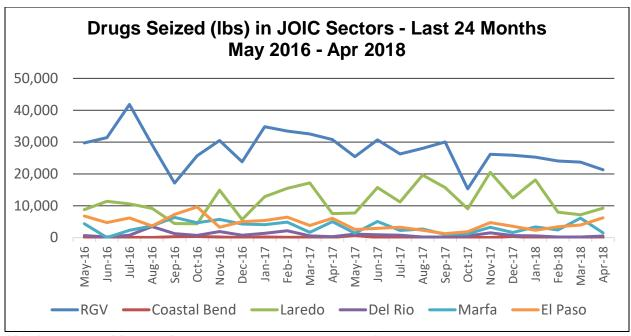
FYTD 2018* (10/17-04/18)	36,162	
FY 2017**	62,764	
FY 2016**	63,910	
FY 2015**	32,949	
FY 2014**	61,605	

^{*}Unofficial U.S. Border Patrol statistics. **CBP reconciled apprehensions. U.S. Border Patrol El Paso Sector includes parts of TX and the state of NM.

U.S. Border Patrol Unaccompanied Alien Children Apprehensions in Texas-Based Border Patrol Sectors

FYTD 2018* (10/17-04/18)	17,145	
FY 2017**	31,827	
FY 2016**	47,192	
FY 2015**	31,109	
FY 2014**	58,312	

^{*}Unofficial U.S. Border Patrol statistics. **CBP reconciled apprehensions U.S. Border Patrol El Paso Sector includes parts of TX and the state of NM.



Numbers are subject to change as reports are processed.

The above border region statistics represent all agencies that report to Operation BorderStar. El Paso JOIC Sector includes parts of TX and parts of NM.

Drugs Seized in Drugs Seized in JOIC Sectors

2. ago 00:20a iii 2. ago 00:20a iii 00:0 000:0.0				
	Drugs (lbs)			
2016	627,669.48			
2017	593,830.04			
CYTD2018	167,548.42			
Operation Total (06/14-04/18)	2,924,491.43			

Numbers are subject to change as reports are processed.

The above border region statistics represent all agencies that report to Operation BorderStar. El Paso JOIC Sector includes parts of TX and parts of NM.

Drugs Seized by Type in JOIC Sectors (06/14 – 04/18)

		J		
	Marijuana	Cocaine	Methamphetamine	Heroin
Weight (lbs)	2,852,697.10	36,724.86	31,433.21	3,636.26

Numbers are subject to change as reports are processed.

The above border region statistics represent all agencies that report to Operation BorderStar. El Paso JOIC Sector includes parts of TX and parts of NM.