## Texas Border Security April 2018

#### **Strategic Intent**

The Texas Department of Public Safety (DPS) will work with its local and state partners to provide direct assistance to U.S. Customs and Border Protection to deter, detect and interdict smuggling along the Texas/Mexico border through the deployment of an integrated network of detection and communication technologies and an increase in ground, air and marine interdiction assets.

DPS will work with its local and federal partners and the Border Prosecution Unit to degrade the smuggling infrastructure used by the cartel plaza bosses to smuggle drugs and people into Texas.

The Texas Rangers will work with the Border Prosecution Unit and our federal partners to deter smuggling related corruption along the border by increasing the number of public corruption investigations, arrests and prosecutions.

DPS will work with its local and federal partners to target transnational criminal activity including drug trafficking, labor trafficking, sex trafficking and money laundering in key Texas transshipment and trafficking centers and other impacted areas throughout the state.

#### (I) DPS Deterrence and Detection Assets Deployed

DPS enhances the level of detection coverage directly on the border through the deployment of motion detection cameras, day and night tactical boat patrols, helicopter patrols, and fixed wing aircraft patrols with FLIR and integrated communications technology.

#### A. DPS Maritime Assets

The State of Texas has deployed DPS and TPWD boats on the Rio Grande River to deter and detect smuggling activity.

DPS Boats Assigned to the Border:

Tactical Boats	Deployed	Pending	Totals
Shallow Water 6			6
Extreme Shallow Jet	7		7
Total	13		13

#### **B.** Detection Cameras

The State of Texas has implemented a camera detection program leveraging low-cost, highcapability motion-detection and low-light camera technology. Through this program, detections are immediately relayed to U.S. Border Patrol and DPS Command Posts, and directly to interdiction assets on the ground and DPS surveillance aircraft. The Texas Rangers and the U.S. Border Patrol work closely together to dramatically expand the ability to detect smuggling events in real time through this program.

#### i. DPS Installation Team

U.S. Border Patrol Technical Agents have installed and provided maintenance service for the vast majority of these cameras to date. Most recently, the DPS Special Operations Group has provided installation support to U.S. Border Patrol. To further increase capacity, DPS has established an installation team using Texas State Guard personnel.

#### ii. Detection Cameras Deployed

5,000 detection cameras are currently deployed throughout the border region.

### **C.** Aviation Assets

The State of Texas has deployed DPS and Texas Military Forces aircraft to detect smuggling attempts along the Texas-Mexico border and to assist in interdicting those attempts. The fixed-wing aircraft receive direct alerts from U.S. Border Patrol ground sensors and DPS motion-detection camera activations, and the helicopters receive the DPS motion-detection camera alerts. All DPS aircraft can communicate directly with U.S. Border Patrol Agents and Troopers on the ground.

DPS Aircraft with Advanced Detection and Communications	Deployed	Pending	Totals
Helicopters	8		8
Mid-Altitude Fixed Wing	1		1
High-Altitude Fixed Wing	2		2
Total	11		11

#### (II) Interdiction

Once detected, it is important the smugglers either be interdicted or denied entry, which requires a well-coordinated and timely law enforcement response that can only be achieved with a sufficient number of personnel staffed around the clock.

#### A. Troopers

Trooper Positions Currently Permanently Assigned: New Permanent Trooper Positions Hired and Deployed:	945 356
Pilots and Tactical Flight Officers Positions Permanently Assigned:	32
Total Personnel Strength*:	977

\*New Permanent Trooper Positions are included in Trooper Positions Currently Permanently Assigned

### **B.** Tactical Operations

DPS Special Operations Group and U.S. Border Patrol Special Operations conduct joint tactical operations in remote and high-threat areas. The Texas Rangers oversee DPS tactical operations, which include Ranger Recon teams, the DPS Special Weapons and Tactics (SWAT) team, and six Regional Special Response Teams (SRT).

#### C. Intelligence and Information Sharing

The Joint Operations Intelligence Centers (JOIC) centralize all of the border incident data across 54 counties and 171 law enforcements agencies to provide a shared view of the threat picture and trending patterns.

Joint Operations Intelligence Centers:	6
Texas Rangers: DPS Border Liaison Officers:	2 5
State Guard Personnel:	13
HQ Intelligence Analysts Permanently Assigned: Border Region Intelligence Analysts Permanently Assigned:	5 18
border Negion intelligence Analysis Fernanently Assigned.	10

Total Personnel Strength\*:

\*Texas Rangers are not included in Total Personnel Strength in this section. Texas Rangers from this section are included in the Texas Rangers Positions Permanently Assigned found in Section IV.

41

#### D. Communications

Communications Operators Positions Permanently Assigned:	58
Radio Technicians Positions Permanently Assigned	6
Total Personnel Strength:	64

#### (III) Targeting the Smuggling Infrastructure

The arrests of members and associates of smuggling groups and criminal networks operating in the border region, such as cartel operatives, statewide and regional gangs, transnational criminal gangs, wanted and convicted felons, and criminal aliens, degrades the smuggling infrastructure and increases community safety.

Special Agents Positions Permanently Assigned: 151

#### (IV) Targeting Border Corruption

The Mexican cartels seek to corrupt individuals and institutions on both sides of the border to support their smuggling operations. Successful investigations degrade the cartels' smuggling ability and serves as an important deterrent to those who would betray public trust and the rule of law.

Texas Rangers Positions Permanently Assigned\*: 51

\*Texas Rangers also assist local law enforcement agencies in the investigation of major crimes such as homicides, kidnappings, robberies and sexual assaults.

\*Does not include the number of DPS Special Operations Group Personnel assigned to border tactical missions.

## **DPS Operational Activities**

## Criminal Arrests in the Border Region

		2016	2017	CYTD2018	Operation total (06/14-03/18)
Texas Highway Patrol	Total Criminal Arrests	15,264	20,736	6,419	59,899
DPS Special Agents	Total Criminal Arrests	1,863	1,535	463	7,038
Texas Rangers	Total Criminal Arrests	523	382	107	1,822
DPS Total	Total Criminal Arrests	17,650	22,653	6,989	68,759

## Public Corruption Arrests in the Border Region

	2016	2017	CYTD2018	Operation total (06/14-03/18)
Texas Rangers	39	33	6	167

## DPS Aviation Operations in the Border Region

2016	3,950
2017	3,134
CYTD2018	385
Operation Total (06/14-03/18)	16,194

## **DPS Special Operations Group Tactical Missions in the Border Region**

2016	2,562
2017	2,555
CYTD2018	287
Operation Total (06/14-03/18)	7,729

	2016	2017	CYTD2018	Operation total (06/14-03/18)	
Illegal Alien Detections and In					
Cameras	109,247	72,459	30,168	301,362	
Aviation	3,257	1,084	145	12,516	
Tactical Marine Unit	601	305	10	1,393	
Illegal Alien Detentions and Re	Illegal Alien Detentions and Referrals				
Tactical Marine Unit	1,466	402	68	3,803	
Texas Highway Patrol*	1,578	747	150	2,475	
Total Apprehension Support to U.S. Border Patrol	116,149	74,997	30,541	321,549	

## **DPS Apprehension Support to U.S. Border Patrol**

\*DPS did not capture Texas Highway Patrol Illegal Alien Detections and Referrals prior to December 1, 2015 and is now being captured state-wide. Recent reporting may be lower than the actual amount due to a transition in the method of capturing the data.

## **Drugs Seized by DPS in the Border Region\***

	U
	DPS Only (lbs)
2016	48,334.27
2017	59,782.90
CYTD2018	5,561.95
Operation Total (06/14-03/18)	264,474.10

\*These totals do not include seizures where DPS provided direct support to another agency.

## Drugs Seized by Type by DPS in the Border Region\* (06/14 – 03/18)

			<b>Y</b>	
	Marijuana	Cocaine	Methamphetamine	Heroin
Weight (lbs)	253,853.60	6,039.61	4,159.11	421.78
Dosage Units	230,291,924	273,951,878	377,307,805	38,263,207

\*These totals do not include seizures where DPS provided direct support to another agency.

## **Dosage Units**

Marijuana	500 mg
Cocaine	10 mg
Methamphetamine	5 mg
Heroin	5 mg

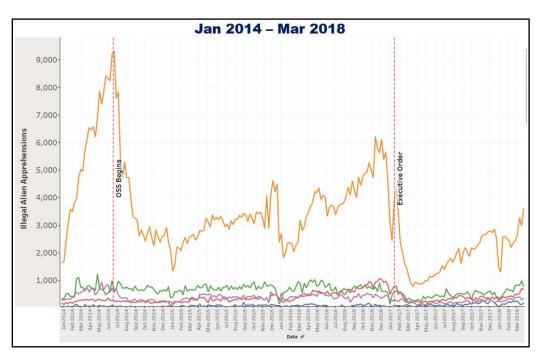
## **Currency Seized by DPS in the Border Region\***

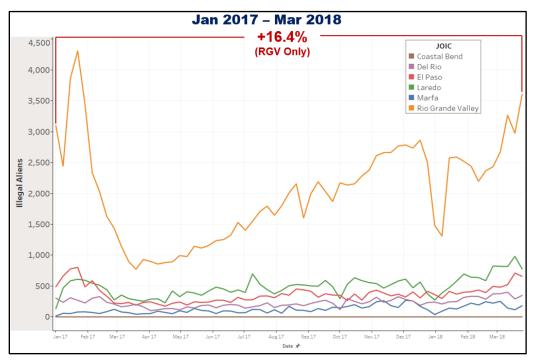
	DPS Only
2016	\$13,910,212
2017	\$10,605,311
CYTD2018	\$4,504,869
Operation Total (06/14-03/18)	\$49,245,116

\*These totals do not include seizures where DPS provided direct support to another agency.

# **Smuggling Trends**

The Texas Legislature provides funding to centralize the collection and sharing of border incident data across all jurisdictions in the border region, which comprises local, state, and federal agencies across 54 counties and more than 171 separate law enforcement agencies in the border region.





FYTD 2018* (10/17-03/18)	104,379
FY 2017**	207,693
FY 2016**	278,470
FY 2015**	221,684
FY 2014**	341,132

## U.S. Border Patrol IA Apprehensions in the Border Region

\*Unofficial U.S. Border Patrol statistics. \*\*CBP reconciled apprehensions. Data includes El Paso Sector, which comprises parts of TX and NM.

## U.S. Border Patrol Family Unit Apprehensions in the Border Region

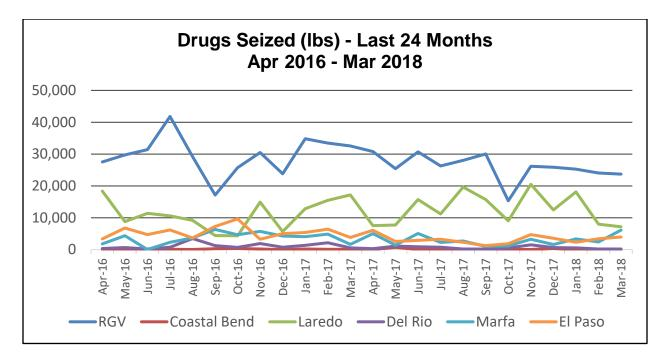
FYTD 2018* (10/17-03/18)	28,922
FY 2017**	62,764
FY 2016**	63,910
FY 2015**	32,949
FY 2014**	61,605

\*Unofficial U.S. Border Patrol statistics. \*\*CBP reconciled apprehensions. Data includes El Paso Sector, which comprises parts of TX and NM.

# U.S. Border Patrol Unaccompanied Alien Children Apprehensions in the Border Region

FYTD 2018* (10/17-03/18)	14,164
FY 2017**	31,827
FY 2016**	47,192
FY 2015**	31,109
FY 2014**	58,312

\*Unofficial U.S. Border Patrol statistics. \*\*CBP reconciled apprehensions. Data includes El Paso Sector, which comprises parts of TX and NM.



Note: The above border region statistics represent local, state and federal seizures.

## **Drugs Seized in the Border Region**

<u> </u>	
	Drugs (lbs)
2016	627,669.48
2017	593,830.04
CYTD2018	128,802.41
Operation Total (06/14-03/18)	2,885,745.42

Note: The above border region statistics represent local, state and federal seizures.

## Drugs Seized by Type in the Border Region (06/14 - 03/18)

V				
	Marijuana	Cocaine	Methamphetamine	Heroin
Weight (lbs)	2,815,372.84	36,150.30	30,629.18	3,593.10
Dosage Units	2,554,061,194	1,639,748,688	2,778,630,203	325,960,283
Nation The set over the order we wind a static time we want a set to set to set of a set of set of the set of a				

Note: The above border region statistics represent local, state and federal seizures.

## **Dosage Units**

Marijuana	500 mg
Cocaine	10 mg
Methamphetamine	5 mg
Heroin	5 mg