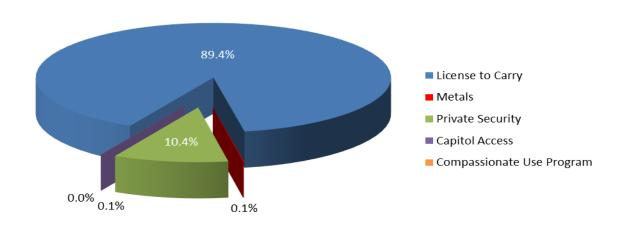
REGULATORY SERVICES DIVISION

May 2018

LICENSING & REGISTRATION SERVICE

Active Licenses & Registrations



License to Carry		Metals		Private Security			Capitol	Compassionate Use Program
							Access	Dispensing
Holders	Instructors	Dealers	Locations	Companies	Individuals	Schools	Holders	Organizations
1,314,432	3,328	465	691	6,269	147,118	440	840	3

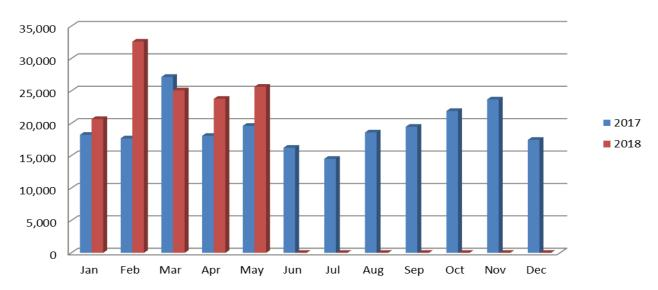
SERVICE HIGHLIGHTS:

- Total Regulatory active licenses: 1,473,586.
- Active licenses increased 10.9% from May 2017 to May 2018.
- The largest component is individual license to carry holders/instructor certificates, which constitutes 89% of the total. Active LTCs increased 11% from May 2017 to May 2018.

REGULATORY SERVICES DIVISION

May 2018

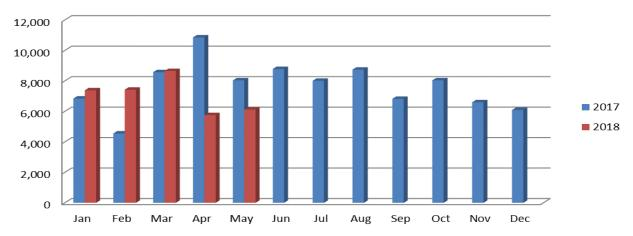
Handgun Licenses and/or Registrations Issued



Handgun Licensing Highlights:

- 127,801 total licenses issued January-May CYTD: 100,754 were issued during the same period in CY2017.
- CY2018: 50.1% of those were original and 49.9% renewals.
- Average 25,560/month mailed January-May 2018 compared to 20,151 for same period in 2017.
- An additional 71,039 licenses were mailed January-May 2018 (composed of licenses subject to review, re-mails, returns by post office, address/name changes and lost/stolen replacements).

Private Security Licenses and/or Registrations Issued



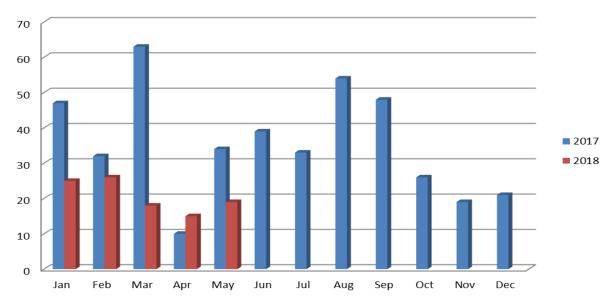
Private Security Licensing Highlights:

- 35,316 total licenses issued January-May 2018 CYTD: 17,397 new (49.3%) and 17,919 renewals (50.7%).
- 9.1% decrease in licenses issued January-May 2018 CYTD over the same period in CY2017.

REGULATORY SERVICES DIVISION

May 2018

Metals Recycling Licenses and/or Registrations Issued



Metals Recycling Licensing Highlights:

- 103 total certificates issued January-May 2018: 22 original (21.4% of total) and 81 renewals (78.6%).
- Equates to a 44.6% decrease comparing January-May of 2018 to that of 2017.
- Certificates of registration are valid for two years; odd number years tend to have more activity.

REGULATORY SERVICES DIVISION

May 2018

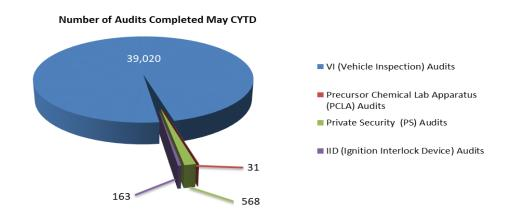
COMPLIANCE & ENFORCEMENT SERVICES

Active Vehicle Inspection Entities



HIGHLIGHTS:

- 61,889 total active stations and inspectors as of May 2018, represents 15.6% increase from the May 2017 total.
- Inspector licenses expire 8/31 in even numbered years. Station licenses expire 8/31 in odd numbered years. Any license not renewed by the renewal date is made inactive.



HIGHLIGHTS:

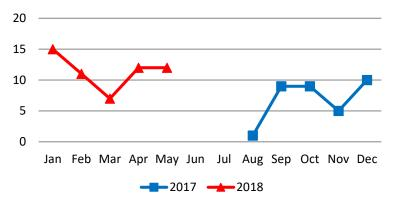
- May CYTD audits total 39,782 or an 8.0% decrease from the May 2017 CYTD total of 43,258.
- Vehicle Inspection (VI) audits represent 98.1% of total as of May 2018.

REGULATORY SERVICES DIVISION

May 2018

REGULATORY CRIMES SERVICE

Compassionate Use Program Inspections



- Activity represents inspections of the three dispensing organizations licensed since 9/1/2017. Both random and scheduled inspections will continue on a weekly basis.
- 57 total inspections in CY2018.