TEXAS BORDER SECURITY DASHBOARD

REPORTING DATE: 06 MAY 2015

The most significant public safety and homeland security vulnerability in Texas is an unsecured border with Mexico, which has enabled the Mexican Cartels to become multi-billion dollar international crime syndicates that dominate the U.S. drug and human smuggling and trafficking markets. They employ terrorist tactics and corruption to expand or defend their criminal enterprise activities, and they work closely with transnational and Texas-based gangs to further their criminal operations throughout Texas and the nation.

Marijuana (lbs)	El Paso	Marfa	Del Rio	Laredo	RGV	Coastal Bend	TOTAL	ONDCP 2012 Values
YTD-2015	29,105	11,977	6,586	56,643	213,419	4,949	322,679	\$1,958,340,101
CY-2014	89,955	29,904	29,791	147,932	827,376	9,949	1,134,906	\$6,887,747,172
CY-2013	80,205	30,958	33,973	180,859	1,068,331	49,155	1,443,481	\$8,760,483,937
CY-2012	109,839	43,399	63,999	219,797	1,128,943	44,711	1,610,689	\$9,775,273,198
CY-2011	71,910	62,548	62,283	169,658	1,175,657	96,476	1,638,532	\$9,944,252,146
TOTAL	381,014	178,786	196,632	774,887	4,413,727	205,241	6,150,288	\$37,326,096,555

Cocaine (lbs)	El Paso	Marfa	Del Rio	Laredo	RGV	Coastal Bend	TOTAL	ONDCP 2012 Values
YTD-2015	269	6	75	449	2,002	302	3,103	\$190,743,946
CY-2014	471	49	142	1,611	3,691	392	6,356	\$390,738,822
CY-2013	818	6	214	1,435	7,588	829	10,890	\$669,531,824
CY-2012	641	39	206	1,223	5,006	637	7,752	\$476,575,248
CY-2011	1,218	308	1,132	1,738	6,389	972	11,757	\$722,817,333
TOTAL	3,416	408	1,769	6,456	24,676	3,133	39,858	\$2,450,407,173

Meth (lbs)	El Paso	Marfa	Del Rio	Laredo	RGV	Coastal Bend	TOTAL	ONDCP 2012 Values
YTD-2015	306	11	101	601	1,977	5	3,000	\$261,381,578
CY-2014	502	54	74	1,299	2,616	71	4,616	\$402,119,701
CY-2013	176	109	220	711	1,697	206	3,118	\$271,596,743
CY-2012	78	15	86	603	1,975	269	3,026	\$263,645,139
CY-2011	94	33	39	869	982	59	2,077	\$180,945,232
TOTAL	1,156	222	519	4,083	9,247	610	15,837	\$1,379,688,394

Heroin (lbs)	El Paso	Marfa	Del Rio	Laredo	RGV	Coastal Bend	TOTAL	ONDCP 2012 Values
YTD-2015	19	0	14	115	168	0	317	\$40,809,339
CY-2014	249	33	9	192	133	1	616	\$79,284,768
CY-2013	88	11	61	235	662	114	1,171	\$150,654,569
CY-2012	64	5	26	295	212	41	644	\$82,851,122
CY-2011	3	3	2	280	186	22	495	\$63,695,944
TOTAL	423	52	112	1,118	1,361	177	3,243	\$417,295,742

HOME INVASIONS (RGV) 2012-15

Illegal Alien (IA) Stash House **EXTORTIONS** (Texas Border) 2008-15 **110 Incidents**

3,260 Victims

STASH HOUSES 2014 - 15 (Texas Border) HUMAN DRUGS 171 106

CARTEL-RELATED ARRESTS (Statewide) 2007-15

SHOOTINGS AT LAW ENFORCEMENT (Texas Border) 2009-15 **93 Incidents 122 Officers**

CARTEL-RELATED **HOMICIDES** (Statewide) 2007 - 14

CARTEL COUNTER-**MEASURES*** 2014 - YTD 2015 481

Mexican Cartels Operating in Texas

Juarez Cartel | La Familia Michoacana Gulf Cartel (CDG) Sinaloa Federation Beltran Leyva Organization (BLO) Los Zetas Knight Templar (Templarios Caballeros)

Cartel Operatives transporting drugs and people in the Rio Grande Valley are directed to flee once detected by law enforcement. Driving recklessly at high rates of speed and utilizing cartel blocking and chase vehicles are tactics used to thwart law enforcement. Load vehicles are typically stolen, minimizing cost to the Cartels.

2014 – YTD 2015	EP	MR	DR	LR	RGV	СВ	TOTAL
Pursuits	0	27	221	146	740	415	1,549
Bailouts	0	38	302	197	722	371	1,630

DRUG	ONDCP 2012 Values
Cocaine	\$61,479
Heroin	\$128,661
Marijuana	\$6,069
Meth	\$87,117

ONDCP 2012 Values adjusted for purity and retail value

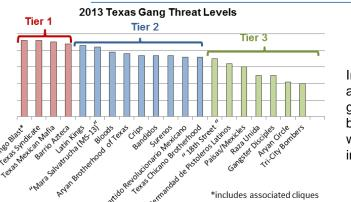


TEXAS BORDER SECURITY DASHBOARD


REPORTING DATE: 06 MAY 2015

The number of Illegal Alien (IA) annual arrests across the U.S./Mexico border has been as high as 1,643,679 in Fiscal Year (FY) 2000, which **decreased 74% to 420,789** in (FY) 2010. In Texas, the number of IA apprehensions for Calendar Year (CY) 2011 was 112,426, which **increased 48% to 166,449** in CY 2012, and **increased 46% to 242,669** in CY 2013, and **315,886** in CY 2014 as of December. 67% of IA apprehensions in Texas in 2014 YTD are Other Than Mexican Nationals (OTMs). There are five Border Patrol sectors in Texas, and the RGV Sector is the Border Patrol's busiest sector in the nation.

IAs	El Paso	Marfa	Del Rio	Laredo	RGV	Coastal Bend	TOTAL
YTD-2015	4,670	1,107	6,203	11,867	44,279	0	68,126
CY-2014	12,248	2,589	22,564	35,289	243,196	0	315,886
CY-2013	10,998	2,647	21,576	38,010	169,438	0	242,669
CY-2012	9,843	2,600	21,973	34,505	97,528	0	166,449
CY-2011	10,044	2,427	14,249	31,047	54,590	69	112,426
TOTAL	47,803	11,370	86,565	150,718	609,031	69	905,556
OTMs	El Paso	Marfa	Del Rio	Laredo	RGV	Coastal Bend	TOTAL
YTD-2015	840	450	2,157	2,690	27,399	17	33,553
CY-2014	2,274	535	12,808	15,351	180,149	260	211,377
CY-2013	1,309	309	9,453	17,977	110,938	557	140,543
CY-2012	679	278	9,261	14,409	50,547	569	75,743
CY-2011	673	180	4,715	7,709	22,460	171	35,908
TOTAL	5,775	1,752	38,394	58,136	391,493	1,574	497,124
Unaccompanied Children	Alien	YTD-2015	FY-2	.014	FY-2013	FY-2012	FY-2011
Texas Borde	r	11,689	58,3	312	27,827	15,485	9,871

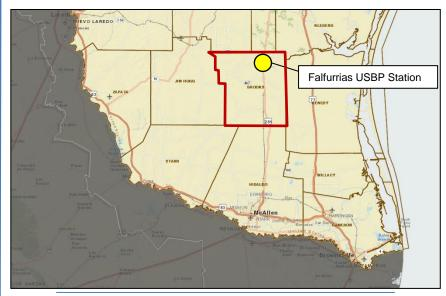


In 2014, **121 "MS-13"** and **34 "18th Street"** gang members have been apprehended while being smuggled into Texas.



Drawbridge is a state funded camera project that uses motion activated game cameras to detect and report drug and human smuggling events in real time. Since January 2012, Drawbridge has detected **127,293** people that resulted in **58,156** apprehensions and the seizure of **117.9** tons of drugs.

Human smugglers circumvent inland U.S. Border Patrol checkpoints by easily walking around them through ranch and farmland. Too often, smugglers abandon illegal aliens in these remote areas who develop medical conditions, resulting in their death. Since 2009, at least **440** sets of human remains have been recovered in Brooks County.



Smuggling people into Texas is highly profitable for Mexican Cartels, costings as much as **\$2,000 to \$20,000 per person**.

REPORTING DATE: 06 MAY 2015

E X A

On June 18, 2014, the State Legislature and Texas leadership directed the Department of Public Safety to conduct a multiagency surge operation in the Rio Grande Valley, which began on June 23, 2014. The goal of Operation Strong Safety is to prevent Mexican Cartels, their operatives, transnational gangs, criminal aliens, potential terrorists and drugs from entering Texas between the Ports of Entry (POEs) through sustained, around-the-clock, ground, air and marine saturation patrols on the Texas/Mexico border, and in doing so, reduce transnational crime throughout Texas.

Operation Strong Safety 2014 (Zone 1-13) (06/23/2014 – 05/02/2015)	Weight (lbs)	Price per lbs	Total Price
Marijuana Totals	469,628.20	\$6,069	\$2,850,173,546
Cocaine Totals	1,103.75	\$61,479	\$67,857,446
Meth Totals	1,161.77	\$87,117	\$101,209,917
Heroin Totals	111.22	\$128,661	\$14,309,676
Total Value of Cor	\$3,033,550,586		

Sufficiently resourced surge operations directly on the border enables the immediate detection and interdiction of people and drugs between the POEs before they can be hidden and transported to destination points throughout the state and nation.

Operation Strong Safety 2014							
Marijuana Seized (06/23/2014 – 05/02/2015) (in Ibs)							
(06/23/	2014 - 05/02/20	15) (in ibs)					
Zone 1	65914.43	\$400,034,676					
Zone 2	116122.44	\$704,747,088					
Zone 3	101509.20	\$616,059,335					
Zone 4	59552.59	\$361,424,669					
Zone 5	16343.59	\$99,189,248					
Zone 6	30655.99	\$186,051,203					
Zone 7	10229.76	\$62,084,413					
Zone 8	8818.80	\$53,521,297					
Zone 9	7092.25	\$43,042,865					
Zone 10	25011.48	\$151,794,672					
Zone 11	15086.36	\$91,559,119					
Zone 12	8194.72	\$49,733,756					
Zone 13	3455.30	\$20,970,216					
Zone UNK/Pending	1641.30	\$9,961,050					
Totals	469,628.20	\$2,850,173,546					

